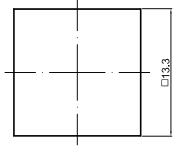
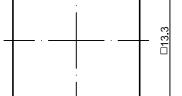
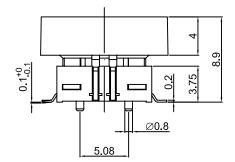
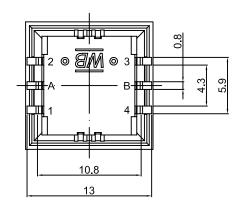
Prototype: we keep the right to change without notice.

DIMENSION	TOLERANCE
BELOW 10 mm	± 0.3
10~100 mm	± 0.5
ABOVE 100 mm	± 0.8
ANGLE	± 3°



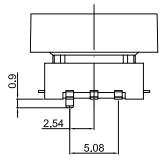






CIRCUIT DIAGRAM





DIFFUSER PLANT COLOR

Green

Red

3

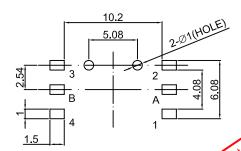
|4⊦

G	GREEN	Υ	YELLOW	
R	RED	В	BLUE	
Т	TRANSPARENT	W	WHITE	
Х	WITHOUT			

CAP COLOR

G	GREEN	Υ	YELLOW		
R	RED	В	BLUE		
Т	TRANSPARENT	W	WHITE		
Χ	X WITHOUT				

LED SCHEMATIC P.C.B. LAYOUT



SPECIFICATION:

- 1. RATING: 12 VDC,50mA.
- 2. CONTACT RESISTANCE: 100mΩ MAX
- 3.INSULATION RESISTANCE:100MΩ MIN 500 V DC
- 4. OPERATING FORCE: 220 ± 50gf.
- 5.TOTAL TRAVEL: 0.35 ± 0.1 mm
- 6. OPERATING TEMPERATURE: -20°C ~ 70°C
- 7. LIFE CYCLE: 100,000 CYCLE

L												
	Δ					DATA	2012/2/2	UNIT	mm	MODE	TACT SWITCH	Γ
	Δ					APPROVAL	KAVEN	SCALE	1:1	PART	TC012W	
	Δ					CONFIRM	ALAN	VIEW	⊕ 母	2D FILE NAME		
		DATA	APPROVAL	DESIGN	ENGINEERING CHANGE DESCRIPTION	DESIGN	LZJ	VER.	01	3D FILE NAME		L

